
CSC, EFSCO, EFDC, EMHA

Command and control stations 'Ex d'

- Group IIC
- Zone 1, 2, 21, 22
- Aluminium alloy, stainless steel or cast iron enclosures
- Category 2GD or M2



The Ex d IIC stations and controllers are suitable for the control and signalling of devices installed both "onboard" the machine and remotely (e.g. on a field control column). They are easily installed using wall mount lugs and have threaded entries for connection by means of a cable gland or metal pipe.

Used specifically in offshore and onshore environments, the chemical, petrochemical and pharmaceutical industries, and all locations which require an explosion proof system.

The switches, circuit breakers and selectors which make up the CSC series are 16 A rotary type with a front control handle. Supplied with 1" Male to 3/4" Female reducer. They are recommended for controlling devices both on board machine and on wall mounted columns. The various available cable arrangements make devices in the CSC series versatile for any type of use.

Cortem Group labels its products with a non-removable adhesive label featuring a hologram and an alphanumerical univocal code, as a safety measure against the illegal sale of fakes so that all the products are guaranteed as original. Non-compliance with the International standards entails serious risks for the environment, especially for those working daily on the plants.



Sectors of application:

















Petroleum refineries

Chemical and petrochemical plants

Onshore plants

Offshore plants

unloading pontoons

Petroleum loading/ temperatures operations

Mining

100% produced by Cortem

CERTIFICATION DATA

Classification:	Group II	Category 2GD/M2
Installation: EN 60079.14	zone 1 - zone 2 (Gas)	zone 21 - zone 22 (Dust)
Marking:	C€ 0722 & I M2 Ex db I Mb	b (stainless steel and cast iron ONLY)
	C€ 0722 € Il 2 GD; Ex db II	IC T°C Gb; Ex tb IIIC T°C Db
Certificate:	ATEX CESI 01 ATEX 09	92 X
	IEC Ex <u>CES 17.0001X</u>	For all IEC Ex and TR CU certification data, download the certificate from
	TR CU <u>AVAILABLE</u>	www.cortemgroup.com
Standards:	2014 and European Directive	79-1: 2014, IEC 60079-31: 2013
Temperature class:	T6 (Ta +40°C)	T5 (Ta +55°C)
Ambient Temp.:	¾ -20℃ +55℃ 	Standard
	३ -50°C +55°C ♦	Only for group II. The Group II monitoring and signalling units, equipped with polycarbonate signalling lenses, are limited to -40 $^{\circ}\text{C}$
Degree of protection:		IP66



CROSS-SECTION VIEW



MECHANICAL FEATURES OF ENCLOSURES

Body and lid: Low copper content aluminium alloy, complete with wall fastening lugs.

Gaskets: Acid, hydrocarbon and high temperature resistant silicon positioned between the body and the cover

Borosilicate glass Instrument casing:

Certification label: Adhesive affixed to external surface

Screws: Stainless steel

Earth screw: Internal M5 on body and lid connected by a 2.5 mm² wire

Coating: Polyester RAL 7035 (Light grey)

Threaded entries: One upper and one lower Ø 1" complete with Male 1"- Female 3/4" adapter

Resistenza alla corrosione The STANDARD of the aluminium alloy used by Cortem has passed the tests required by standards EN60068-2-30 (hot-humid cycles) and EN60068-2-11 (salt fog test)

MECHANICAL FEATURES OF CONTROL AND SIGNALLING DEVICES

Pushbutton: Coloured nylon

Illuminated pushbutton: Clear coloured polycarbonate **Control levers:** Coated aluminium alloy

Anodised aluminium, white lettering on black background Badge:

Internal bushing and pin: Stainless steel

Acid and hydrocarbon resistant NBR Gaskets:

Polyester RAL 7035 (Light grey), where applicable Coating:

Station assembly: Screwed onto cover

Contacts assembly: Snap action on an appropriate flange to ensure the quick connection of entire contacts block to the station

External body lens: Impact and UV resistant polycarbonate lens, coloured or transparent

ELECTRICAL FEATURES

Contacts for pushbuttons: Max. 10A 600 V Switches: 16A, 690 V **Indicator lights:** 24/250V, 3W 600V Analogue instruments:

ACCESSORIES UPON REQUEST / SPECIAL REQUESTS

RAL 2004 (Pure orange) internal anti-condensation coating

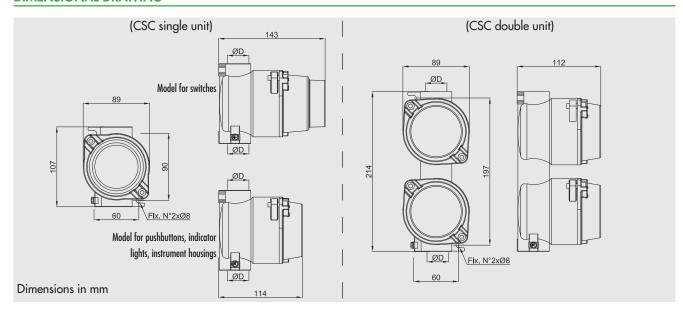
External polyester coatings in various colours (specify RAL colour)

Stainless steel or cast iron version available with minimum production batches. Contact your sales representative for more details. (sample code stainless steel CSC-DIN, cast iron sample code CSC-DGJ)

Cablegland / fittings

System protecting against accidental operation for mushroom-head push-buttons serie CSC-R (code M-990)

DIMENSIONAL DRAWING



SELECTOR ARRANGEMENT

Description	Badge	Single pole arrangement	Contacts	Single pole arrangement	Contacts	Codes
Motors "start-stop" control, with spring return to 0 from both STOP and START.	GO O ON THE PLANT	1 3 1 X 2 4	POS. CONTACT 1-2 3-4 STOP O O O X O START X X	2x 2 4 6	7 POS. CONTACT 1-2 3-4 5-6 7- STOP O O O O C 0 X O X O X C START X X X X X	<u>X</u>
Motors "start-stop" control with spring return from START to 0, and in fixed STOP position can be padlocked.	STOP O START	1	POS. CONTACT 1-2 3-4 STOP O O X O START X X	2 4 6 8	POS. CONTACT 1-2 3-4 5-6 7-8	R
Switch with two fixed positions, suitable for "automatic-manual" service		1 3 2 4	POS. CONTACT 1-2 3-4 0 X O 1 O X	22 4 6	7 POS. CONTACT 1-2 3-4 5-6 7-8 0 X 0 X 0 X 0 1 0 X 0 X 0	Z
Switch	OFF OP		POS. CONTACT 1-2 3-4 0 0 0 1 X X	31 5	POS. CONTACT 1.2 3-4 5-6 0 0 0 0 0 0 1 X X X	ı
Three fixed position switch can be padlocked in the centr position. Versions: single pole - double po - triple pole			POS. CONTACT 1-2 3-4 1 X 0 0 0 0 0 0 2 0 X	2 4 6 8	POS. CONTACT	c
Three position switch can be padlocked in centre position with spring return to 0 fron positions 1 and 2.		1 3	POS. CONTACT 1-2 3-4 1 X 0 0 0 0 2 0 X	2 4 6 8	POS. CONTACT 1.2 3-4 5-6 7-8 1 X 0 X 0 0 0 0 0 0 0 2 0 0 X 0 X 0 0 0 0 0 0 0	W
5 position reversing start switch. Lever wit fixed C position and spring return to 0 fron A and B	(w (\	$ \begin{array}{c c} C & A & 1 & 3 & 5 & 7 \\ C & A & D & 2 & 4 & 6 & 8 \end{array} $	POS. 1-2 5-6 8-7 3-4 A X X X 0 0 0 O 0 X X 0 0 O 0 0 X 0 D 0 0 X 0 B 0 0 X X			Υ
"Start" motors contro with lever spring retur to position B		A B 1	POS. CONTACT 1			M

Illustration	Entry ØD	Description	Diagram	Weight Kg	Codes
	1″ ISO 7/1		°N°	2.05	CSC-D
	1" NPT	— Single body: double pushbutton	°N° 24. °R°	0.85 —	CSC-DN
	1″ ISO 7/1	Circle heder illustrated and house	<u> </u>	0.00	CSC-G
	1" NPT	—— Single body: illuminated pushbutton	°¥° ⊗ °R° R	0.90 —	CSC-GN
	1″ ISO 7/1		<u>√.</u> ⊗ R R	1/0	CSC-GG
	1" NPT	— Double body: double illuminated pushbutton		1.60 —	CSC-GGN
	1″ ISO 7/1	Circle hades sized sized laws	⊗	0.00	CSC-L
	1" NPT	—— Single body: single signal lamp	⊗ R	0.80 —	CSC-LN
	1″ ISO 7/1		⊗ V		CSC-LL
	1" NPT	—— Double body: double signal lamp	⊗ R	1.57 —	CSC-LLN
	1" ISO 7/1	Single body: single pushbutton			CSC-P
No.	1" NPT	(1NA+1NC)	<u>م</u> ٢.	0.74 -	CSC-PN
	1" ISO 7/1	Single body: single pushbutton	°N°	0.00	CSC-2P
	1" NPT	2NO+2NC		0.88 —	CSC-2PN
	1″ ISO 7/1	— Double body: pushbutton + indicator light	⊗ R	1.63 —	CSC-PL
	1" NPT	booble body, postibotion + indicator light	⊗ R Y4 °N°	1.03	CSC-PLN
	1″ ISO 7/1	Double bedre have a 11 to 12	م د ° ۲۰		CSC-PP
	1" NPT	— Double body: two pushbuttons	°N° L' °R°	1.69 —	CSC-PPN
	1" ISO 7/1	Single body: single maintained pushbutton		0.00	CSC-B
2	1" NPT	(maintained) (1NA+1NC)	°R°	0.90 —	CSC-BN
	1" ISO 7/1	Single body: single maintained pushbutton	°R°	0.92 —	CSC-2B
	1" NPT	(maintained) (2NA+2NC)		0.72 —	CSC-2BN

Illustration	Entry ØD	Description	Diagram	Weight Kg	Codes		
E (5-3)	1" ISO 7/1	Single body: mushroom head pushbutton		0.92 —	CSC-F		
	1" NPT	(1NO+ 1NC)	∰ EM	0.72	CSC-FN		
	1" ISO 7/1	Single body: mushroom head pushbutton	ĚM	0.94 —	CSC-2F		
	1" NPT	(2NO+ 2NC)		0.74	CSC-2FN		
	1" ISO 7/1	Single body: 'twist to release' mushroom head		0.92 —	CSC-R		
	1" NPT	pushbutton (1NO+ 1NC)	<u> </u>		CSC-RN		
	1" ISO 7/1	Single body: 'twist to release' mushroom head	ĚМŘ	0.94 —	CSC-2R		
	1" NPT	pushbutton (2NA+2NC)		0.74	CSC-2RN		
		Selectors					
	1" ISO 7/1	— Single body: single pole	coloctor	0.87 —	CSC-1C		
	1" NPT	Single body. Single pole	Selector	0.07	CSC-1CN		
	1" ISO 7/1	Single body: double pole	coloctor	0.89 —	CSC-2C		
- - - - -	1" NPT	Silligie Dody. dooble pole	zeiecioi	0.07	CSC-2CN		
	1" ISO 7/1	Cinale hadus triale nales	nalastas	0.91 —	CSC-3C		
	1" NPT	— Single body: triple pole selector		0.71	CSC-3CN		
	1" ISO 7/1	— Single body: single pole switch — Single body: double pole switch		0.87 —	CSC-1I		
	1" NPT			0.07	CSC-11N		
	1" ISO 7/1			0.89 —	CSC-2I		
	1" NPT			0.07	CSC-2IN		
	1" ISO 7/1	Cinale hady; triple nole			oole switch 0.91 –		CSC-3I
	1" NPT	— Single body: triple pole switch		0.71	CSC-3IN		
	1" ISO 7/1						
	1" NPT	Single body: run/stop s	Single body: run/stop selector 0.89		CSC-1RN		
	1" ISO 7/1	C. I. I. I I I.			CSC-1W		
	1" NPT	— Single body: single pole selector		0.89 —	CSC-1WN		
	1" ISO 7/1	Ciada hada daabha ada		0.01	CSC-2W		
	1" NPT	Single body: double pole	Selector	0.91 —	CSC-2WN		
	1" ISO 7/1	C: - -	-1	0.00	CSC-1X		
	1" NPT	— Single body: run/stop s	elector	0.89 —	CSC-1XN		
	1" ISO 7/1	Single body: reversing sta	urt quitch	0.89 —	CSC-1Y		
	1" NPT	Single body: reversing sta	III 2MIICII	0.09 —	CSC-1YN		
	1" ISO 7/1	Carl L. L. Carl J. L. C	wie brookse	0.00	CSC-1Z		
	1" NPT	—— Single body: single pole circ	uii dreaker	0.89 —	CSC-1ZN		
	1" ISO 7/1	C:I, I _ I _ I _ I	arit broader	0.00	CSC-2Z		
	1" NPT	—— Single body: double pole circ	LUII Dreaker	0.89 —	CSC-2ZN		
	1" ISO 7/1	— Single body: triple pole circu	uit hrankar	0.89 —	CSC-3Z		
	1" NPT	Siligle body. Tilple pole circl	III DIOUNUI	0.07	CSC-3ZN		

		Combinations		
Illustration	Entry ØD	Description	Weight Kg	Codes
	1" ISO 7/1	Double body:		CSC-1CL
5	1" NPT	single pole changeover switch + indicator light	1.65	CSC-1CLN
	1" ISO 7/1	Double body:	1.77	CSC-2CL
	1" NPT	double pole changeover switch + indicator light	1.67	CSC-2CLN
	1" ISO 7/1	Double body:	1./0	CSC-3CL
	1" NPT	triple pole changeover switch + indicator light	1.69	CSC-3CLN
	1" ISO 7/1		1.70	CSC-P1C
	1" NPT	— Double body: pushbutton + single pole selector	1.70	CSC-P1CN
	1" ISO 7/1		1.70	CSC-P2C
	1" NPT	— Double body: pushbutton + double pole selector	1.72	CSC-P2CN
	1" ISO 7/1	N. II. I	7.74	CSC-P3C
	1" NPT	Double body: pushbutton + triple pole selector	1.74	CSC-P3CN
	1" ISO 7/1		1.45	CSC-1ZL
	1" NPT	— Double body: single pole circuit breaker + indicator light	1.65	CSC-1ZLN
	1" ISO 7/1	— Double body: double pole circuit breaker + indicator light	1.67	CSC-2ZL
	1" NPT			CSC-2ZLN
	1" ISO 7/1			CSC-3ZL
	1" NPT	— Double body: triple pole circuit breaker + indicator light		CSC-3ZLN
	1" ISO 7/1		1.70	CSC-P1Z
2	1" NPT	Double body: pushbutton + single pole circuit breaker	1.70	CSC-P1ZN
	1" ISO 7/1			CSC-P2Z
	1" NPT	Double body: pushbutton + double pole circuit breaker	1.72	CSC-P2ZN
	1" ISO 7/1			CSC-P3Z
	1" NPT	Double body: pushbutton + triple pole circuit breaker	1.74	CSC-P3ZN
	1" ISO 7/1	Double body:		CSC-1R1C
2	1" NPT	run/stop selector + single pole switch	1.74	CSC-1R1CI
	1" ISO 7/1	Double body:		CSC-1R2C
	1" NPT	run/stop selector + single pole switch	1.76	CSC-1R2C
	1" ISO 7/1	Double body:		CSC-1R3C
	1" NPT	run/stop selector + single pole switch	1.78	CSC-1R3C
	1" ISO 7/1	Double body:		CSC-1R1Z
5	1" NPT	run/stop selector + single pole circuit breaker	1.73	CSC-1R1ZI
	1″ ISO 7/1	Double body:		CSC-1R2Z
	1" NPT	run/stop selector + double pole circuit breaker	1.76	CSC-1R2ZI
	1″ ISO 7/1	Double body:		CSC-1R3Z
	1" NPT	run/stop selector + triple pole circuit breaker	1.78	CSC-1R3ZI

CODE SELECTION TABLE

Illustration	Entry ØD	Description	Weight Kg	Codes
	1" ISO 7/1	Double body:	1.73	CSC-1X1C
	1" NPT	run/stop selector + single pole switch	1./ 3	CSC-1X1CN
	1" ISO 7/1	Double body:	1.75	CSC-1X2C
	1" NPT	run/stop selector + double pole changeover switch	1./0	CSC-1X2CN
	1" ISO 7/1	Double body:	1.73	CSC-1X3C
	1" NPT	run/stop selector + triple pole changeover switch	1.70	CSC-1X3CN
	1" ISO 7/1	Double body:	1.73	CSC-1X1Z
	1" NPT	run/stop selector + single pole circuit breaker	1.70	CSC-1X1ZN
	1" ISO 7/1	Double body:	1.75	CSC-1X2Z
	1" NPT	run/stop selector + double pole circuit breaker	1.75	CSC-1X2ZN
	1" ISO 7/1	Double body:	1.77	CSC-1X3Z
	1" NPT	run/stop selector + triple pole circuit breaker	1.77	CSC-1X3ZN
	1" ISO 7/1	Double body:	1.67	CSC-1RL
	1" NPT	run/stop selector + indicator light	1.07	CSC-1RLN
	1" ISO 7/1	Double body:	1//	CSC-1XL
	1" NPT	run/stop selector + indicator light	1.66	CSC-1XLN
	1″ ISO 7/1	— Single body: instrument casing	0.75	CSC-H
	1" NPT	— Single body. Instrometh casing	0.75	CSC-HN
	1″ ISO 7/1	— Double body: instrument casing	1.50	сѕс-нн
	1" NPT	boome body. Instrument casing	1.50	CSC-HHN
5	1" ISO 7/1			CSC-1RH
	1" NPT	 Double body:	1.67	CSC-1RHN
	1" ISO 7/1	run/stop selector + instrument casing	1.07	CSC-1XH
	1" NPT			CSC-1XHN
	1" ISO 7/1			CSC-1ZK
	1" NPT	Single body: — Key operated handle with quick coupling	0.95	CSC-1ZKN
	1" ISO 7/1	for cam switch. Stainless steel bushing.	U.73	CSC-2ZK
	1" NPT			CSC-2ZKN
	1″ ISO 7/1	Single body:	110	CSCPEA2
	1" NPT	break glass emergency pushbutton with hammer	1.10	CSCPEA2N

Note

For non-standard arrangements, contact the Sales Office.



CROSS-SECTION VIEW



DESCRIPTION

EFDC series control and monitoring units are suitable for the control and signalling of devices, both on board the machine or remotely, and are used in the chemical, petrochemical and pharmaceutical industries, and any location which requires an explosion proof system. A feature of this station is the ability to mount up to four operators on the cover.

MECHANICAL FEATURES OF ENCLOSURES

Body and lid: Low copper content aluminium alloy, complete with wall fastening lugs.

Gaskets: Acid, hydrocarbon and high temperature resistant silicon positioned between the body and the cover

Certification label: Adhesive affixed to external surface

Screws: Stainless steel

Earth screw: Internal M5 on body and lid connected by a 2.5 mm² wire

Coating: Polyester RAL 7035 (Light grey) **Threaded entries:** One upper and one lower Ø 1"

Resistenza alla corrosione: The STANDARD of the aluminium alloy used by Cortem has passed the tests required by standards

EN60068-2-30 (hot-humid cycles) and EN60068-2-11 (salt fog test)

MECHANICAL FEATURES OF CONTROL AND SIGNALLING DEVICES

Pushbutton: Coloured nylon

Illuminated pushbutton: Clear coloured polycarbonate

Control lever: Aluminium alloy

Badge: Anodised aluminium, white lettering on black background

Outer body: Aluminium alloy Internal bushing and pin: Stainless steel

Gaskets: Acid and hydrocarbon resistant NBR

Station assembly: Screwed onto cover

Contacts assembly: Snap action on an appropriate flange to ensure the quick connection of entire contacts block to the station

External body lens: Impact and UV resistant polycarbonate lens, coloured or transparent

ELECTRICAL FEATURES

Contacts for pushbuttons: Max. 10A 600 V Switches: 16A, 690 V Indicator lights: 24/250V, 3W

ACCESSORIES UPON REQUEST / SPECIAL REQUESTS

RAL 2004 (Pure orange) internal anti-condensation coating

External polyester coatings in various colours (specify RAL colour)

Cablegland / fittings

System protecting against accidental operation for mushroom-head push-buttons serie EFDC-21EMR and EFDC-21EMC (code M-990)

DIMENSIONAL DRAWING

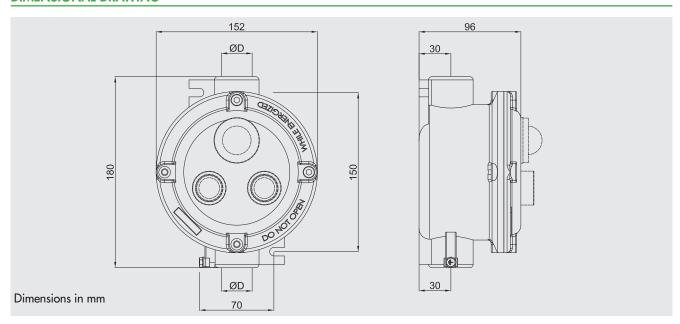


Illustration	Entry ØD	Description	Diagram	Weight Kg	Codes
	1" ISO 7/1	Single body:	a¥a	1.4	EFDC-21
	1" NPT	button	°R°	1.4	EFDC-21N
	1" ISO 7/1	Single body:	×	3.4	EFDC-25
St. Con lo male	1" NPT	indicator light	⊗ R	1.4	EFDC-25N
	1" ISO 7/1	Single body:	°N°	1.5	EFDC-22
	1" NPT	two buttons	°Y° °N° °R°	1.5	EFDC-22N
	1" ISO 7/1	Single body:	⊗ R ⊗ V ⊗ R A H ° N°	1.5	EFDC-24
	1" NPT	two indicator lights			EFDC-24N
10 50 feet	1" ISO 7/1	Single body:			EFDC-23
	1" NPT	pushbutton with indicator light			EFDC-23N
	1" ISO 7/1	Single body:	°R°	1.4	EFDC-27
	1" NPT	three buttons	°N°°N°	1.6	EFDC-27N
5	1" ISO 7/1	Single body:	⊗ ∨	2.4	EFDC-20
	1" NPT	three indicator lights	$\bigotimes_{R} \bigotimes_{R}$	1.6	EFDC-20N
	1" ISO 7/1	Single body:	⊗ R	1./	EFDC-28
10 0000	1" NPT	two pushbuttons and an indicator light	°N° °R°	1.6	EFDC-28N
	1" ISO 7/1	Single body:	⊗ R	1.4	EFDC-29
	1" NPT	pushbutton with two indicator lights	⊗ Ÿ °N°	1.6	EFDC-29N

Illustration	Entry ØD	Description	Diagram	Weight Kg	Codes
	1" ISO 7/1	Single body:	aYa aYa °N° R° aYa aYa °N° R°	1.0	EFDC-30
	1" NPT	four pushbuttons	°N° °R°	1.8	EFDC-30N
_	1" ISO 7/1	Single body:	⊗ ⊗ R V		EFDC-31
	1" NPT	four indicator lights	⊗ ⊗ R ∨ ⊗ ⊗ R ∨	1.8	EFDC-31N
	1" ISO 7/1	Single body:	⊗ <u>"</u> ¥"		EFDC-32
	1" NPT	three pushbuttons with an indicator light	⊗ "Y. R "N" "Y. "Y. N" "R"	1.8	EFDC-32N
	1" ISO 7/1	Single body:	⊗ ⊗ R ∨		EFDC-33
	1" NPT	two pushbuttons with two indicator lights	⊗ ⊗ R ∨ N° °R°	1.8	EFDC-33N
	1″ ISO 7/1	Single body:	⊗ ⊗		EFDC-34
	1" NPT		⊗ ⊗ ∨ ∨ ⊗ a Y a ° N°	1.8	EFDC-34N
	1″ ISO 7/1	Single body:	≟. emv	14	EFDC-21EMV
	1" NPT	 emergency pushbutton station with protective glass and hammer 	ĚMŮ	1.4	EFDC-21EMVN
	1″ ISO 7/1	Circle Lada			EFDC-21EM
	1" NPT	Single body: emergency pushbutton station	ÊM	1.4	EFDC-21EMN
	1″ ISO 7/1	Emergency pushbutton station with 'twist to	0		EFDC-21EMR
	1" NPT	release' mushroom head pushbutton	<u>L</u> ĚmŘ	1.4	EFDC-21EMRN
	1″ ISO 7/1	Emergency pushbutton station with key release	Φ		EFDC-21EMC
	1" NPT	— mushroom head pushbutton (when the button is pressed, turn the key to release)	£ ĚMĈ	1.4	EFDC-21EMCN

CODE SELECTION TABLE

Illustration	Entry ØD	Description	Diagram	Weight Kg	Codes
	1″ ISO 7/1	Emergency pushbutton station with 'twist	G. EMR	1.5	EFDC-21EMRV1
	1" NPT	to release' mushroom head pushbutton and pushbutton	EMR Y N	1.5	EFDC-21EMRV1N
	1″ ISO 7/1	Emergency pushbutton station with 'twist — to release' mushroom head pushbutton,	∰. ≗MŘ	1.5	EFDC-21EMRV2
	1" NPT	pushbutton and indicator light	⊗ Y. R °N°	1.3	EFDC-21EMRV2N
	1″ ISO 7/1	Single body: emergency pushbutton station	A êmô Y	1.4	EFDC-21EMCV1
	1" NPT	with mushroom head pushbutton and key reset	°N°	1.7	EFDC-21EMCV1N
	1″ ISO 7/1	Single body: emergency pushbutton station — with mushroom head pushbutton and key reset,	·· ① ÊMĈ	1.4	EFDC-21EMCV2
	1" NPT	pushbutton and indicator light	⊗ Y. R °N°	1.1	EFDC-21EMCV2N
	1" ISO 7/1	— Single body: Single pole selector	1 3	2.0	EFDC-1C
	1" NPT	Single Body. Single pole solector	2 4	2.0	EFDC-1CN
	1″ ISO 7/1	− Single body: Double pole selector 2c	1 3 5 7	2.1	EFDC-2C
-	1" NPT	Single body. Dooble pole Selectiol 2C	2 4 6 8		EFDC-2CN

Note

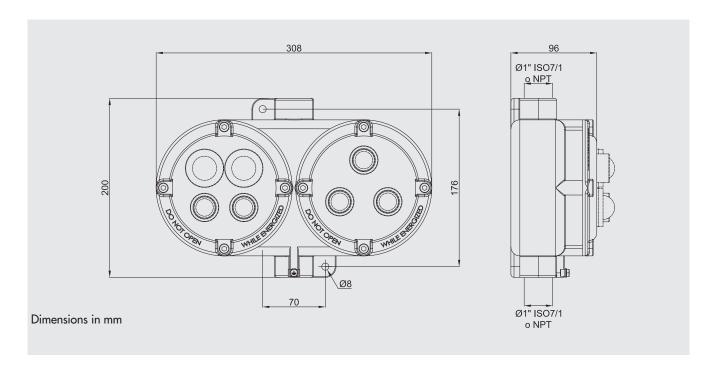
For non-standard arrangements, contact the Sales Office.

EFDC Series... Control and signalling station (Double body)

DESCRIPTION

EFDC series control and signalling stations -.../... are double bodied enclosures and can contain up to eight devices. They are used for the remote control of devices such as distribution panels for lights, pumps, starter motors, etc.

DIMENSIONAL DRAWING



CODE SELECTION TABLE

Use the code in the selection table of EFDC single body stations to compose the code for double body stations.

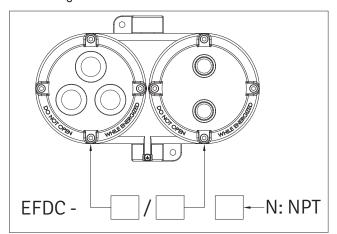
Example:

EFDC-20/22

Double body station with three indicator lights in the left-hand enclosure and two pushbuttons in the one to the right. Two 1'' ISO7/1 fittings.

EFDC-23/21N

Double body station with pushbutton and indicator light in the left-hand enclosure and a pushbutton in the one to the right. Two 1" NPT fittings.





EFDC33/2C connected to an instrument casing **CSC-H** with ammeter.

E.13 ED.2022



CSC Series... Switches, selectors and circuit breaker



EXPLODED VIEW



DESCRIPTION

The switches, circuit breakers and selectors which make up the CSC series are 16 A rotary type with a front control handle. Supplied with 1'' Male to 3/4'' Female reducer

MECHANICAL FEATURES

Body and lid: Low copper content aluminium alloy, complete with wall fastening lugs.

Gaskets: Acid, hydrocarbon and high temperature resistant silicon positioned between the body and the cover

Control lever: Coated aluminium alloy

Certification label: Adhesive affixed to external surface

Badge: Anodised aluminium, white lettering on black background

Internal bushing and pin:
Control lever:
Screws:
Stainless steel
Aluminium alloy
Stainless steel

Earth screw: Internal M5 on body and lid connected by a 2.5 mm² wire

Coating: Polyester RAL 7035 (Light grey)

Threaded entries: One upper and one lower \emptyset 1" complete with Male 1"- Female 3/4" adapter

Resistenza alla corrosione: The STANDARD of the aluminium alloy used by Cortem has passed the tests required by standards EN60068-2-30 (hot-humid cycles) and EN60068-2-11 (salt fog test)

ELECTRICAL FEATURES

Switches: 16A, 690 V

ACCESSORIES UPON REQUEST / SPECIAL REQUESTS

RAL 2004 (Pure orange) internal anti-condensation coating

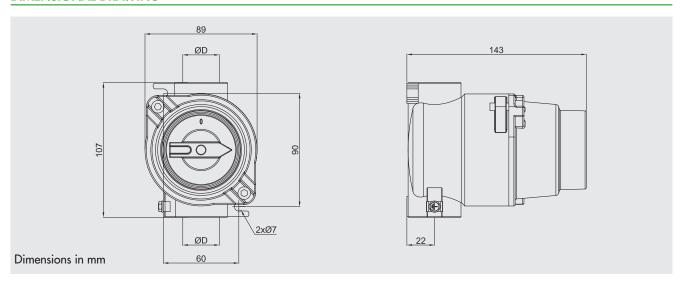
External polyester coatings in various colours (specify RAL colour)

Stainless steel or cast iron version available with minimum production batches. Contact your sales representative for more details. (sample code stainless steel CSC-216**IN**, cast iron sample code CSC-216**GJ**)

Cablegland / fittings

CSC Series... Switches, selectors and circuit breaker

DIMENSIONAL DRAWING



SELECTION TABLE

Illustration	Entry ØD (*)	Description	Badge	Arrangement	Capacity	Poles	Weight Kg	Code
	1" ISO 7/1	Switch with 2 fixed	0	21 5 7 7 7 7 7 7 7 7 7 7 7 7 7 7 7 7 7 7	16 A	2	0.95 -	CSC-216
	1" NPT	positions '0-1'		POS. CONTACT 1-2 3-4 0 0 0 0 1 X X	10 A	Z	0.75	CSC-216N
	1″ ISO 7/1	Switch with 2 fixed	0	31 _ 5 31 _ 5	16 A	3	0.86 -	CSC-316
	1" NPT	positions '0-1'		POS. CONTACT 1-2 3-4 5-6 0 0 0 0 1 X X X	10 A	J	0.00	CSC-316N
	1" ISO 7/1	Switch with 2 fixed	0	41 5 7 7	16 A	4	0.85 -	CSC-416
	1" NPT	positions '0-1'		POS. 1-2 3-4 5-8 7-8 0 0 0 0 0 0 0 1 X X X X X	10 A		0.03	CSC-416N
	1" ISO 7/1	Switch with 3 fixed	1 2	ZC 1 3 5 7	16 A	2	0.89 -	CSCC-216
	1" NPT	positions '1-0-2'		POS. CONTACT 1 12 3-4 5-6 7-8 1 X 0 X 0 0 0 0 0 0 2 0 X 0 X		Σ	0.07	CSCC-216N
	1" ISO 7/1	Switch with 3 fixed	1 2	12 F	16 A	2	0.00	CSCD-216
	1" NPT	positions '1-2'		POS. CONTACT 1-2 3-4 1 X 0 2 0 X		Z	0.89 -	CSCD-216N
	1" ISO 7/1	Inverter with 3 fixed		F \ \ \ \ \ \ \ \ \ \ \ \ \ \ \ \ \ \ \				CSCI-216
	1" NPT	Inverter with 3 fixed positions '1-0-2'		POSITION CONTACT 10 0 0 0 0 0 0 0 0 0 0 0 0 0 0 0 0 0 0	16 A	2	0.89	CSCI-216N

^{*} Supplied with 1" Male to 3/4" Female reducer

EFSCO Series... Switches, selectors and circuit breaker



EXPLODED VIEW



The switches, circuit breakers and selectors which make up the EFSCO series are 25, 32, 40 and 63 A rotary type with a front control handle.

MECHANICAL FEATURES

Body and lid: Low copper content aluminium alloy, complete with wall fastening lugs.

Gaskets: Acid, hydrocarbon and high temperature resistant silicon positioned between the body and the cover

Control lever: Coated aluminium alloy

Certification label: Adhesive affixed to external surface

Badge: Anodised aluminium, white lettering on black background

Internal bushing and pin: Stainless steel
Screws: Stainless steel

Earth screw: Internal M5 on body and lid connected by a 2.5 mm² wire

Coating: Polyester RAL 7035 (Light grey)

Resistenza alla corrosione: The STANDARD of the aluminium alloy used by Cortem has passed the tests required by standards

EN60068-2-30 (hot-humid cycles) and EN60068-2-11 (salt fog test)

ELECTRICAL FEATURES

Switches: 25 A to 63 A, 690 V

ACCESSORIES UPON REQUEST / SPECIAL REQUESTS

RAL 2004 (Pure orange) internal anti-condensation coating

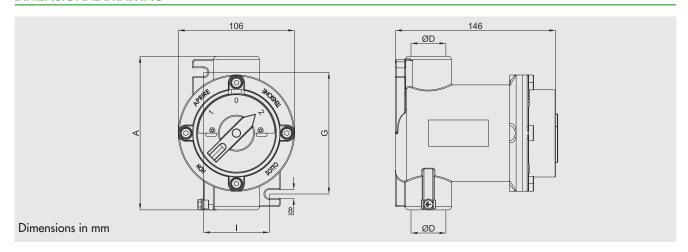
External polyester coatings in various colours (specify RAL colour)

Stainless steel version available with minimum production batches. Contact your sales representative for more details. (sample code stainless steel EFSCO-266**IN**)

Cablegland / fittings

EFSCO Series... Switches, selectors and circuit breaker

DIMENSIONAL DRAWING



llustration	Entry D ISO7/1	A	G	I	Description	Arrangement	Capacity	Poles	Weight Kg	Code
	1"	140	110	60		1 3	25 A	2	1.14	EFSCO-22
	1" 140 110 60 Switch with 2 fixed 1" 140 110 60 positions '0-1'	21 5 7	32 A	2	1.20	EFSCO-32				
		140	110	60	positions '0-1'	POS. CONTACT 1-2 3-4 0 0 0	40 A	2	1.35	EFSCO-42
	1 1/2"	160	120	80		0 0 0 1 X X	63 A	2	1.35	EFSCO-62
	1"	140	110	60		1 3 5	25 A	3	1.14	EFSCO-23
200	1"	140	110	60	_ Switch with 2 fixed	31	32 A	3	1.20	EFSCO-33
	1"	140	110	60	positions '0-1'	2 4 6	40 A	3	1.35	EFSCO-43
	1 1/2"	160	120	80		POS. 1-2-3-4 5-6 0 0 0 0 1	63 A	3	1.40	EFSCO-63
]"	140	110	60		1 3 5 7	25 A	4	1.18	EFSCO-24
]"	140	110	60	Switch with 2 fixed	41 _F \	32 A	4	1.20	EFSCO-34
	1"	140	110	60	positions '0-1'	POS. CONTACT	40 A	4	1.35	EFSCO-44
	1 1/2"	160	120	80	_	POS. 1-2 3-4 5-6 7-8 0 0 0 0 0 0 1 X X X X X	63 A	4	1.40	EFSCO-64
-	1"	140	110	60	-	1 3 1 × 3	25 A	1	1.20	EFSCO-26
	1"	140	110	60		1Z_F	32 A	1	1.18	EFSCO-36
	1"	140	110	60	_	Pos. Contact	40 A	1	1.20	EFSCO-46
200	1″	140	110	60	Circuit breaker with 2	POS. 1-2 3-4 1 X O 2 O X	63 A	1	1.40	EFSCO-66
]"	140	110	60	fixed positions '1-2'	22 F	25 A	2	1.18	EFSCO-26
]"	140	110	60	-	2 4 6 8	32 A	2	1.18	EFSCO-36
	1 1/2"	160	120	80	_	POS. CONTACT 1-2 3-4 5-6 7-8 0 X O X O 1 O X O X	40 A	2	1.20	EFSCO-46
	1"	140	110	60		10 5	25 A	1	1.14	EFSCO-24
	1"	140	110	60		10 1 1 1 1 1 1 1 1 1 1 1 1 1 1 1 1 1 1	32 A	1	1.18	EFSCO-34
57	1"	140	110	60	_	POS. CONTACT 1-2 3-4	40 A	1	1.18	EFSCO-44
	1"	140	110	60	Switch with 3 fixed	POS. CONTACT 1-2 3-4 1 X O O O O O O X	63 A	1	1.40	EFSCO-64
<u> </u>	1"	140	110	60	positions '1-0-2'	1 3 5 7 7 2 C C C C C C C C C C C C C C C C C	25 A	2	1.14	EFSCO-24
	1"	140	110	60	_	20 2 4 6 8	32 A	2	1.18	EFSCO-34
	1 1/2"	160	120	80		POS. CONTACT	40 A	2	1.18	EFSCO-44

EMHA-9 and CSC-H Series... Instrument housings





CROSS-SECTION VIEW



DESCRIPTION

EMHA-9 instrument housings are normally used to contain medium-sized analogue instruments such as ammeters and voltmeters. CSC-H instrument housings are normally used to contain small-sized analogue instruments such as ammeters and voltmeters.

MECHANICAL FEATURES

Body and lid: Low copper content aluminium alloy, complete with wall fastening lugs.

Gaskets: Acid, hydrocarbon and high temperature resistant silicon positioned between the body and the cover

Glass tempered and temperature resistant

Internal frame: Aluminium

Certification label: Adhesive affixed to external surface

Screws: Stainless steel

Earth screw: Internal M5 on body and lid connected by a 2.5 mm² wire

Coating: Polyester RAL 7035 (Light grey)
Threaded entries: One upper and one lower Ø 3/4"

Resistenza alla corrosione:

The STANDARD of the aluminium alloy used by Cortem has passed the tests required by standards EN60068-2-30 (hot-humid cycles) and EN60068-2-11 (salt fog test)

ACCESSORIES UPON REQUEST / SPECIAL REQUESTS

Measuring instruments (Voltmeter - Ammeter)

RAL 2004 (Pure orange) internal anti-condensation coating

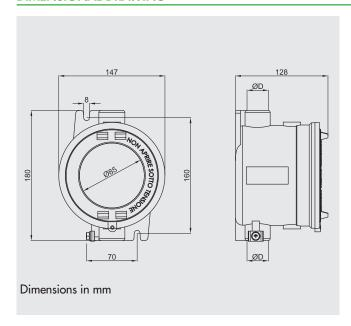
External polyester coatings in various colours (specify RAL colour)

Stainless steel or cast iron version available with minimum production batches. Contact your sales representative for more details. (sample code stainless steel EMHA-9**IN**, cast iron sample code EMHA-9**GJ**)

Cablegland / fittings

EMHA-9 and CSC-H Series... Instrument housings

DIMENSIONAL DRAWING



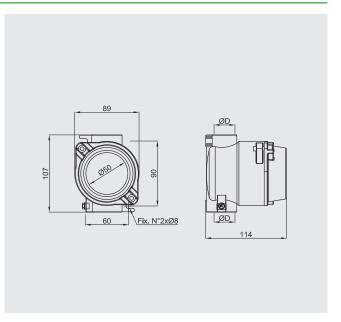


Illustration	Entry ØD	Description	Weight Kg	Codes
	3/4″ IS07/1	Instrument casing Ø85 mm	1.88 -	EMHA-9
A ROOM OF	3/4" NPT	ווזווו כסש Bilism ווופוווטווצווו	1.00	EMHA-9N
2	1″ ISO 7/1	Single body: instrument casing	0.75 -	CSC-H
	1" NPT	əniyle vouy. Ilistivilletti cushiy	0./3	CSC-HN